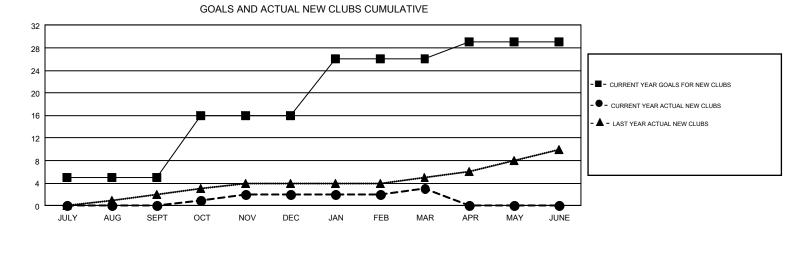


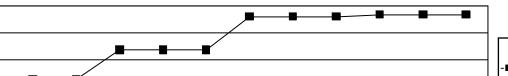
GMT MONTHLY MEMBERSHIP PROGRESS REPORT

GMT Constitutional Area 1, Group D

REPORT DOES NOT INCLUDE CLUBS IN UNDISTRICTED AREAS.

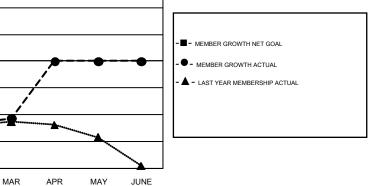
Clubs				Members				
RESULTS FOR 2018-2019				RESULTS FOR 2018-2019				
QUARTER	NEW CLUB GOAL	NEW CLUBS	DROPPED CLUBS	QUARTER	MEMBER GROWTH NET GOAL	MEMBER GROWTH ACTUAL	DROPPED MEMBERS ACTUAL (including transfers)	
JULY/AUG/SEPT	5	0	12	JULY/AUG/SEPT	101	806	1,024	
OCT/NOV/DEC	11	2	7	OCT/NOV/DEC	442	985	1,444	
JAN/FEB/MAR	10	1	6	JAN/FEB/MAR	498	971	820	
APR/MAY/JUNE	3	0	0	APR/MAY/JUNE	29	0	0	





JAN

GOALS AND ACTUAL MEMBERS CUMULATIVE



DROPPED CLUBS: 25		847 CLUBS OF 1,514 ADDED 1 OR MORE NEW MEMBERS	GENDER DISTRIBUTION MALE 34,406 (73.52%) FEMALE 12,389 (26.48%)		
DROPPED MEMBERS			FEMALE	12,000 (20.4070)	
DECEASED	487		TOTAL FAMILY UNIT MEMBERS		9,289
CLUB CANCELLED 114		CLICK HERE FOR CUMULATIVE MEMBERSHIP DATA			4,709
OTHER	2,685		FAMILY MEMBERS PAYING HALF DUES 4		
TOTAL	3,286				

FEB

1200

800

400

0

-400

-1200

-1600

JULY

AUG

SEPT

ОСТ

NOV

DEC